

UQ Library resources available to Academic Title Holders

Acknowledgement of **Country**

The University of Queensland (UQ) acknowledges the Traditional Owners and their custodianship of the lands on which we meet.

We pay our respects to their Ancestors and their descendants, who continue cultural and spiritual connections to Country.

We recognise their valuable contributions to Australian and global society.





Accessing and using the Library

The UQ Library can be found via the following link:

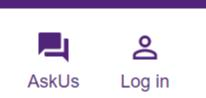
https://www.library.uq.edu.au/

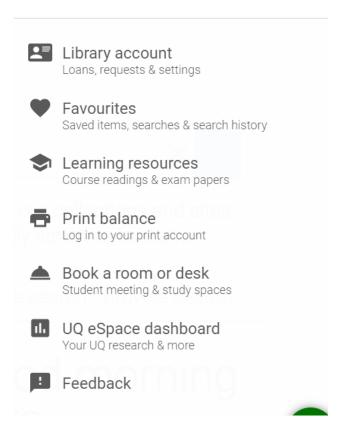
To access library resources use the UQ staff login that begins with uqxxxxx.

You have an account to manage loans & document delivery.

Eduroam (network access)

https://my.uq.edu.au/information-and-services/information-technology/internet-and-wifi/connecting-wifi







Services for Researchers & Teaching staff

https://web.library.uq.edu.au/library-services/services-researchers https://web.library.uq.edu.au/library-services/services-teaching-staff

Library

Library services Y Research tools & techniques Y Collections Y Borrowing & requesting Y

for Students

Reading lists, past exams ...

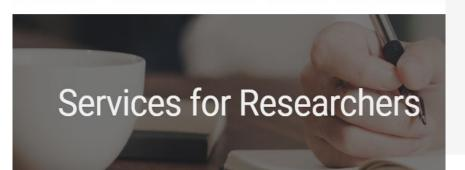
Contact the Librarian Team

Expert advice for your discipline

Library

Library services < Research tools & techniques < Collections < Borrowing & requesting < Location

Library services V Research tools & techniques V Collections V Borrowing & requesting



Services for teaching staff

♠ / Library services



Library basics

- 1. Find books and other resources
- 2. Accessing research databases
- 3. Borrowing
- 4. Document Delivery
- 5. Accessing Spaces



Finding books and other resources

The library entry page is the main point for accessing all resources.

CLINICAL RESEARCH

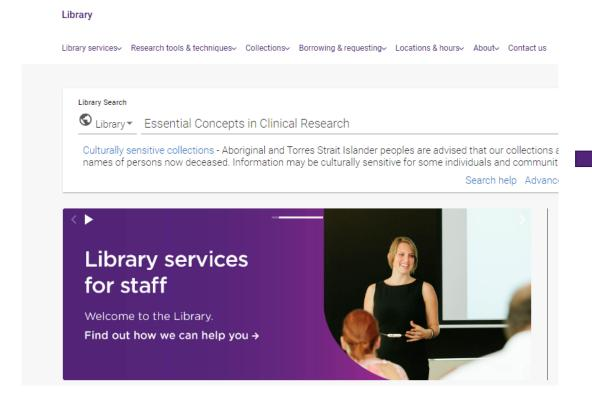
TOP

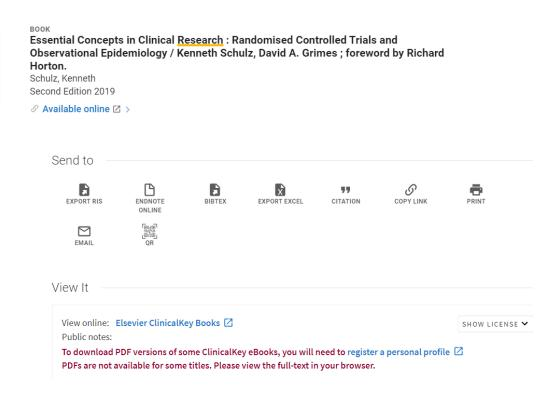
SEND TO

VIEW IT

DETAILS

LINKS







Borrowing and requesting

Borrowing

How many items?

Unlimited

For how long?

84 days* with 3 renewals

*Items can be requested by other patrons. Loan lengths are reduced from 84 days to 7 days

More information:

https://web.library.uq.edu.au/borrowingrequesting/how-borrow

Requesting items

Items you require may already be:

- on loan to another client
- at our warehouse at Gatton
- at another UQ campus

Request options: Pickup Location: * Retrieve in person if available on campus. \ available.

There may be delays in availability when the

Get It

CANCEL

Steps

- 1. Search for the title
- Click on the item you want and select 'Get it'
- 3. Select 'Place a request'
- 4. Choose your Pickup Location from the menu

[Presentation Title] | [Date] CRICOS code 00025B



Document delivery

Document delivery is a service which allows clients to request items that are not available within the UQ Library collections. The most commonly requested items are journal articles and book chapters.

If you find an item within the catalogue that is not available a document delivery option will be provided.

You can also directly access the request form via the following link:

https://web.library.uq.edu.au/borrowing-requesting/request-document-delivery

Get it

No current availability.

Options:

Request document delivery 🖸

Look for Open Access version ☑

Help for requests ☑

Having problems? Please contact us.



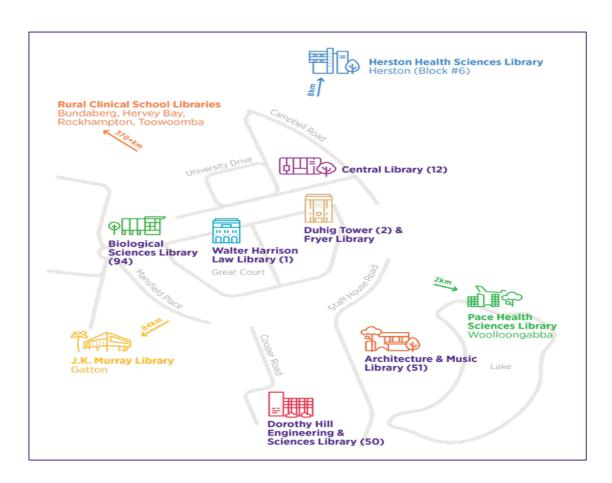
Library Spaces

You are welcome at all of our libraries!

For more details see <u>Locations and Hours</u> on the Library website.

Libraries with health collections:

- Central Library (St Lucia)
- Herston Health Sciences
- PACE Health Sciences
- After hours access available with staff card
- List of 24/7 spaces
 https://web.library.uq.edu.au/locations-hours/247-study-spaces





Research Tools & Resources

- 1. ORCID
- 2. RDM
- 3. PIVOT-RP
- 4. Research metrics
- 5. Systematic review service
- 6. Read and Publish Agreement



ORCID

ORCID: Open Researcher and Contributor ID



ORCID is an open, community-based registry of unique researcher identifiers linked to research outputs. Each researcher is identified by an ORCID number, a unique, 16-digit machine-readable number. Each ORCID should contain a listing of an author's research output.

An example: https://orcid.org/0000-0001-5060-7706

"ORCID provides a persistent digital identifier that distinguishes you from every other researcher" - https://orcid.org

Library Guide

https://web.library.uq.edu.au/library-services/services-researchers/orcid-id-and-researcher-identifiers

CRICOS code 00025B

11



ORCID Usage Tips

- Submit manuscripts publishers are adding ORCID IDs of contributors to a publication's metadata, correctly attributing your work to you
- Apply for funding the Australian Research Council (ARC) has ORCID integrated into the grant submission workflow. Other funding bodies including the National Health and Medical Research Council (NHMRC), the US National Institutes of Health and the Wellcome Trust are requesting ORCID IDs from grant applicants
- Accept peer review assignments you can be acknowledged for your contribution to the research community
- Renew professional memberships organisations are increasingly using ORCID ID to help link and disambiguate members' identity
- Create your poster presentations get your QR Code for your ORCID ID and include it on your poster
- Communicate with colleagues add your ORCID ID to your email signature or business card

CRICOS code 00025B

12



RDM – Research Data Management

RDM

The UQ Library supports the UQ Research Data Manager (UQRDM) to store and manage research data for research projects and share data with collaborators.

The following pages has links to the information about the RDM and how to use it.

https://guides.library.uq.edu.au/for-researchers/uq-research-data-manager/using-uqrdmcloud

RDM Website: https://rdm.uq.edu.au/resources



13



PIVOT RP

Pivot-RP is a searchable database containing over 28,000 active funding opportunities from sponsors in all disciplines.

All funding opportunities are tagged with Australian eligibility.

Applicant institution details (UQ) have been provided and results defer to this criterion.

https://web.library.uq.edu.au/library-services/services-researchers/find-funding-and-opportunities-using-pivot-rp



Research Metrics

Research metrics are numbers derived from citations of publications. You may be familiar with the H Index or FWCI (Field Weighted Citation Index) which are numbers based on all of career citations using different algorithms.

Research metrics is an area that the library provides support in to help in grant applications.

There is more information in the following website:

https://web.library.uq.edu.au/library-services/services-researchers/metrics



Systematic Review Service

The UQ Library has a number of supports for systematic reviews:

A library guide based on the steps of systematic review https://guides.library.uq.edu.au/research-techniques/systematic-reviews

A systematic searching support service

https://web.library.uq.edu.au/research-tools-techniques/search-techniques/find-everything-your-topic/systematic-searching-support



Read and Publish Agreements

Read and Publish agreements progress the transition to open access publishing. UQ authors can publish their research in included open access titles without paying APCs. The Library funds open publishing via a combined access and publishing cost.

More information on Read and Publish

https://web.library.uq.edu.au/library-services/researchers/publish-and-share/read-and-publish-agreements-2023

How to find a journal or journals on a subject

eSpace has a journal search option that allows you to search for a journal name or a subject to check if it is free or there is a discount. This is the direct link:

https://espace.library.uq.edu.au/journals/search/ (Need to login)



Research Support

- 1. Training
- 2. Library subject guides
- 3. Scholarly Publishing Support
- 4. Referencing Guides
- 5. How to find guides

[Presentation Title] | [Date] CRICOS code 00025B 18



Library Training

The UQ Library provides regular training sessions and provides access to recorded training session as well.

The current training schedule can be found on the training page under Library Services <a href="https://web.library.uq.edu.au/library-services/training#keyword=;campus=;weekstart="https://web.library.uq.edu.au/library-services/training#keyword=;campus=;weekstart="https://web.library.uq.edu.au/library-services/training#keyword=;campus=;weekstart="https://web.library.uq.edu.au/library-services/training#keyword=;campus=;weekstart="https://web.library.uq.edu.au/library-services/training#keyword=;campus=;weekstart="https://web.library.uq.edu.au/library-services/training#keyword=;campus=;weekstart="https://web.library.uq.edu.au/library-services/training#keyword=;campus=;weekstart="https://web.library.uq.edu.au/library-services/training#keyword=;campus=;weekstart="https://web.library-services/training#keyword=;campus=;weekstart="https://web.library-services/training#keyword=;campus=;weekstart="https://web.library-services/training#keyword=;campus=;weekstart="https://web.library-services/training#keyword=;campus=;weekstart="https://web.library-services/training#keyword=;campus=;weekstart="https://web.library-services/training#keyword=;campus=;weekstart="https://web.library-services/training#keyword=;campus=;weekstart="https://web.library-services/training#keyword=;campus=;weekstart="https://web.library-services/training#keyword=;campus=;weekstart="https://web.library-services/training#keyword=;campus=;weekstart="https://web.library-services/training#keyword=;campus=;weekstart="https://web.library-services/training#keyword=;campus=;weekstart="https://web.library-services/training#keyword=;campus=;weekstart="https://web.library-services/training#keyword=;campus=;weekstart="https://web.library-services/training#keyword=;campus=;weekstart="https://web.library-services/training#keyword=;campus=;weekstart="https://web.library-services/training#keyword=;campus=;weekstart="https://web.library-services/training#keyword=;campus=;weekstart="https://web.library-services/training#keyword=;campus=;weekstart="https://web.library-serv

The recorded sessions are available under software training resources.

https://web.library.uq.edu.au/library-services/training/software-training-resources

For people based at the RBWH there are additional sessions on the services for hospital staff page https://web.library.uq.edu.au/library-services/services-for-hospital-staff



Library Subject guides

Library guides are links to useful resources based on subject area or topic. They are good starting points for key books, databases and other resources in a subject area.

They can be found under Research tools & techniques

https://guides.library.uq.edu.au/

+ Business; Economics

+ Engineering; Architectur

+ Health; Behavioural Scie

+ Humanities

+ Law

+ Medicine; Biomedical Science

+ Social Sciences

20



Scholarly Publishing Support

The library actively supports scholarly publishing. There are a number of guides and supports to help you make sense of the process. The UQ Library supports open access, helps in identifying unethical publishing and identifying suitable journals.

The Publishing process

https://web.library.uq.edu.au/library-services/services-researchers/publishing-process

If you have any questions use the librarian contact

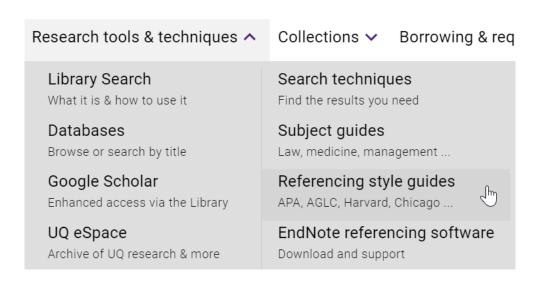
librarians@library.uq.edu.au



Referencing Guides

The UQ library has a number of Referencing style guides. These are found within **Research tools and techniques**.

https://guides.library.uq.edu.au/referencing



These guides also cover referencing for ChatGPT

https://guides.library.uq.edu.au/referencing/chatgpt-and-generative-ai-tools



How to Find guides

The library provides a number of staring point guides on how to find different types of information.

https://guides.library.uq.edu.au/how-to-find

These guides include:

- Grey literature
- News and newspapers
- Open educational resources (OER)
- Patents
- Research data
- Standards
- Statistics



Additional resources

Open Educational Resources (OER)

- •Create or use open textbooks in your courses Find out how you can author, adapt or adopt an open textbook.
- •Find OER you can use in your courses, including books, images, video and audio

Digital Essentials – Modules on digital literacy and skills

https://web.library.uq.edu.au/research-tools-techniques/digital-essentials/teaching-digital-skills-your-course



How to get that question answered?



Research-related questions

<u>Contact the Librarian team</u> – email <u>librarians@library.uq.edu.au</u> or book a consult via the librarians page: <u>https://web.library.uq.edu.au/library-services/contact-faculty-services-librarians</u>



General questions

Chat: Weekdays: 8am - 8pm, semester weekends: 12 - 5pm

email: askus@library.uq.edu.au

Phone: + 61 7 3346 4312 (weekdays: 8am - 8pm)

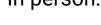
In person: Ask at any of the library branch front desks during opening hours

CHAT IS ONLINE NOW

Library staff are here to assist. Would you like to chat?



MAYBE LATER



librarians@library.uq.edu.au

- facebook.com/uniofqld
- lnstagram.com/uniofqld
- https://twitter.com/uqlibrary